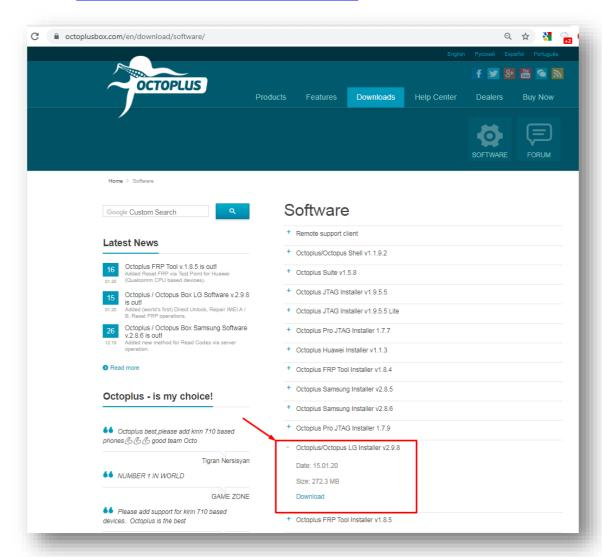
How to Activate Octoplus LG

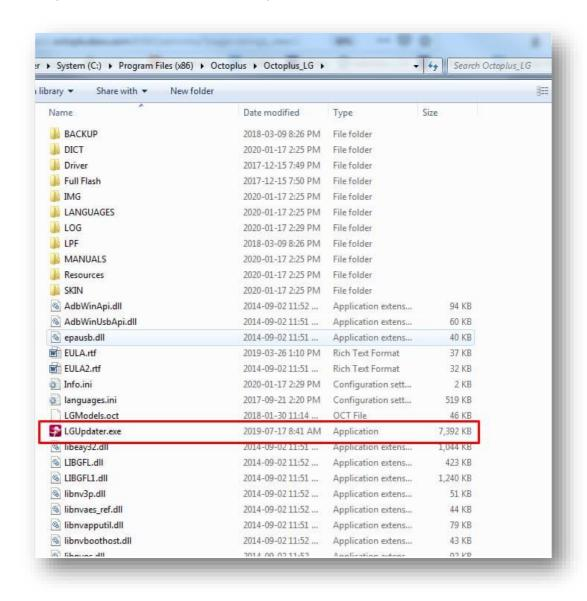
Step 1. Connect your box/dongle to PC

Step 2. Install the latest version of Octoplus LG software

Download: https://octoplusbox.com/en/download/software/



Step 3. Open a folder where Octoplus LG software was installed. Run <u>Updater.exe</u> (located inside the Octoplus LG software folder)



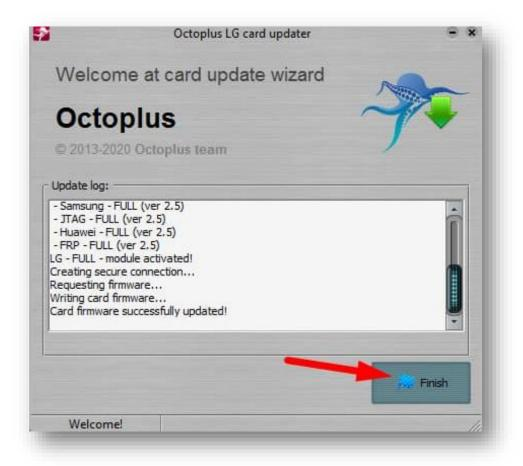
Step 4. Choose "I have the activation string" and press "Next"



Step 5. Complete the activation process with the activation code you received **Hint!** Copy (Ctrl+C) and paste it (Ctrl+V). Press "Next"



Step 6. After successful activation (you can see it in the log window), press "Finish" button



Done! Now you can launch Octoplus LG software and use it straight away!